### THE SCHOOL DISTRICT OF OSCEOLA COUNTY, FLORIDA

817 Bill Beck Boulevard • Kissimmee• Florida 34744-4492 Phone: 407-870-4600 • Fax: 407-870-4010 • www.osceolaschools.net

#### SCHOOL BOARD MEMBERS

- District 1 Teresa "Terry" Castillo Chair 407-577-5022
- District 2 Julius Melendez 321-442-2862
- District 3 Jon Arguello
- 407-433-9082 District 4 – Heather Kahoun
- 689-241-7822
- District 5 Erika Booth Vice Chair 321-442-1341



Agenda

#### **Business Advisory Board Meeting**

Bill Collins Conference Room 817 Bill Beck Blvd Kissimmee, FL 34744

#### Wednesday, September 27, 2023 7:30 A.M.

- 1. Approve Minutes of July 26, 2023
- 2. Review Impact Fee & Sales Tax Report
- 3. Budget Update
- 4. Facilities Update
- 5. Next regular meeting: October 25, 2023

Superintendent of Schools Dr. Mark Shanoff

#### BUSINESS ADVISORY BOARD MINUTES JULY 26, 2023

Members Present: Mel Welch, Robert Bass, Richard Brown, Olga Sanchez Fuentes, Greg Filak, Shawn Hindle, and Clyde Wells

Others/Guests: Mark Shanoff, Sarah Graber, Scott Knoebel, Heather Kahoun, Rhonda Blake, Dave Sharma, Maribel Vallellanes, and Luz Skerrett

Location: Bill Collins Conference Room

Mr. Welch welcomed Superintendent Dr. Mark Shanoff and called the meeting to order.

#### • Minutes

The minutes from the May 24, 2023, meeting were approved with all ayes.

#### • Superintendent Dr. Mark Shanoff

Dr. Shanoff conveyed his appreciation to the Business Advisory Board and gave a brief history of his career in education. He discussed the issues that the school district is facing and reiterated his commitment to Osceola County Schools.

The Superintendent praised Mr. Sharma and Ms. Blake for their work on space reconfigurations.

#### • Impact Fee and Sales Tax Reports

Staff reviewed the Impact Fee & Sales Tax Reports for the period ending May 31, 2023. There was discussion on increasing the 5-year plan revenue forecast for these funding sources. Based on the current trajectory, the board agreed on the following:

- Impact Fees revenues at \$85M with a yearly 3% increase.
- o 1/2 penny sales tax at \$44M with EDR annual projected increases
- ¼ penny sales tat at \$22M with EDR annual projected increases

Motion passed with all ayes and the board agreed to revisit the revenue forecasts in January 2024.

Discussion on ever-increasing costs for construction.

#### • Budget

Ms. Sarah Graber provided information on the annual budget cycle. The first public hearing is scheduled for August 1, 2023 to Adopt the Tentative Millage and Budget, and the second public hearing to Adopt the Final Tentative Millage and Budget will be held on September 5, 2023. Ms. Graber mentioned that the school district will be evaluating the need to issue sales tax bonds in the next 18 months to proceed with scheduled comprehensive renovations and transportation facilities. She stated that current student enrollment numbers appear to be consistent with projections for the upcoming school year.

• Facilities Update & Planning Department

#### BUSINESS ADVISORY BOARD MINUTES JULY 26, 2023

Mr. Sharma presented a Facilities Update on Projects in Planning, Projects in Design, and Projects in Construction.

Several pictures were presented on the progress at:

- Administrative Complex Drive-in Freezers
- Celebration K8 School Site Improvements
- Celebration High School Classroom Renovations
- Cypress Elementary School HVAC Retrofit
- Gateway High School Comprehensive Renovation
- Island Village Elementary New Construction
- K-8 School "BB" New Construction
- K-8 School "CC" New Construction
- Kissimmee Middle School Network Reconfiguration
- Narcoossee Middle School Space Reconfiguration
- NeoCity Academy Phase 2 New Construction
- Neptune Elementary School Additional Car Queuing Line
- Poinciana High School Modify Drop Off Area
- St. Cloud High School Classroom Building Addition
- St. Cloud High School Synthetic Turf Stadium Field
- Westside K8 School Kitchen and Serving Line Renovation

Staff provided a brief overview of the 2023 Summer Projects.

#### **BAB Meeting Dates**

The Business Advisory Board has agreed to meet the 4th Wednesday of every month. The next meeting will be held on Wednesday, August 23, 2023, @ 7:30 a.m. in the Bill Collins Conference Room.

#### SDOC Business Advisory Board Impact Fee Revenue For the period ending 7/30/2023

	2019 - 20	20	2020 - 20	21	2021 - 20	22	2022 - 20	23	2023 - 20	24
MONTH	Revenue	Units	Revenue	Units	Revenue	Units	Revenue	Units	Revenue	Units
July	\$ 10,863,004	1,123	\$ 6,324,659	675	\$ 7,867,108	1,084	\$ 5,415,807	528	\$ 9,238,121	-
August	5,697,497	628	6,155,126	586	14,050,633	1,461	9,012,245	854		
September	7,885,645	797	5,030,351	541	7,078,583	638	4,335,991	413		
October	6,923,523	731	7,071,236	887	14,931,045	1,357	5,300,219	546		
November	5,858,840	584	4,633,389	492	5,234,658	498	4,647,570	453		
December	5,076,853	560	5,074,262	563	5,604,214	522	6,772,930	602		
January	4,668,053	547	3,681,511	398	7,663,602	749	5,414,026	502		
February	4,722,382	458	5,068,058	548	5,186,827	625	9,659,271	971		
March	7,787,661	837	9,076,345	858	14,706,633	1,385	13,368,299	1,228		
April	7,099,622	633	9,651,165	1,152	13,532,094	1,491	9,115,326	811		
May	3,627,116	378	11,320,247	1,065	9,256,530	636	10,021,126	899		
June**	4,177,704	481	10,042,573	958	5,840,977	544	15,119,365	1,338		
TOTAL	\$ 74,387,899	7,757	\$ 83,128,923	8,723	\$ 110,952,905	10,990	\$ 98,182,176	9,145	\$ 9,238,121	-

1) Osceola County reported collections but has not provided report

Number of Units Detail												
		Osceola	City of	City of St								
Type of dwelling	Total Units	County	Kissimmee	Cloud								
Single Family	44		13	31								
Single Family-S/T rental	0		0	0								
Single Family-Credits	0		0	0								
Townhomes	44		31	13								
Townhomes-S/T rental	0		0	0								
Condominiums	0		0	0								
Multifamily	312		312	0								
Mobile Homes	0		0	0								
Total	400	-	356	44								

Budget	
Forecasted Revenue	\$ 85,000,000
Fund Balance	
Fund Balance Actual Fund Balance	\$ 310,544,975

#### SDOC Business Advisory Board Impact Fee Expenditures For the period ending 7/30/2023

		Fisca	l Year		
PROJECT NAME	2019 - 2020	2020 - 2021	2021 - 2022	2022 - 2023	2023 - 2024
Buses	822,176	113,116		2,001,708	
Canoe Creek K-8	1,167,050	14,598,151	4,617,185	24,019	
Harmony Middle School - "Middle School AA"	2,607,661	52,692			
Harmony High School Space Reconfiguration			504,181	1,016,581	
Island Village Elementary "A"	40,856	23,725	1,811,046	29,028,347	60,355
Kindred K-8				473,539	
Knightsbridge "BB"			9,419,755	13,848,540	439,020
Land-Nova Road a/k/a Newman property		8,150,000			
Land-Old Hickory Road				106,084	
Land-Sunbridge				193,887	
Narcoossee Middle School Space Reconfiguration				640,730	
NeoCity Academy	2,578,168			5,038,029	71,637
Nova Road "AAA"				513,102	
Poinciana High School Wing Addition	6,023,094	1,656,129	2,100		
Roan Bridge "DD"				739,407	
St Cloud High School Wing Addition			365	2,218,612	8,234
Sunbridge K8 "CC"			1,364,646	14,421,929	11,027
Tohopekaliga High School	113,141	9,350			
TOTAL	\$ 13,352,146	\$ 24,603,163	\$ 17,719,278	\$ 70,264,514	\$ 590,273

	Fiscal Year									
MONTH	2019 - 2020	2020 - 2021	2021 - 2022	2022 - 2023	2023 - 2024					
July	\$ 3,306,679	\$ 2,707,399	\$ 4,233,071	\$ 3,224,214	\$ 3,239,218					
August	2,454,871	1,882,705	3,005,749	3,278,521						
September	2,186,347	1,675,718	2,424,595	2,877,151						
October	2,945,535	2,964,929	3,958,839	4,801,845						
November	2,346,396	1,911,260	2,621,067	3,079,526						
December	2,355,790	1,940,911	2,787,349	3,011,186						
January	3,683,419	3,485,166	5,332,327	5,974,052						
February	2,446,420	1,999,027	2,641,496	3,135,122						
March	2,474,997	2,045,878	2,917,219	3,238,785						
April	2,812,989	4,174,227	5,835,995	6,141,345						
Мау	1,116,246	2,805,030	3,344,635	3,408,653						
June*	1,461,649	2,731,593	5,106,584	5,156,604						
TOTAL	\$ 29,591,338	\$ 30,323,843	\$ 44,208,926	\$ 47,327,004	\$ 3,239,218					

Budget	
Final Budget: Forecasted	
Revenue	\$ 44,000,000

Fund Balance	
Actual Fund Balance	\$ 119,077,689
Budgeted Fund Balance	\$ 54,219,402

\*Accrual

Time of Functional Street	2010 2020	2020 2024	Fiscal Year	2022 2022	2022 2024
Type of Expenditure	2019-2020	2020-2021	2021-2022	2022-2023	2023-2024
Debt Service	\$ 7,035,848	\$ 7,779,523	\$ 15,090,580	\$ 15,136,099	\$-
Comprehensive Renovations					
Denn John Middle School	11,114,867	2,745,381	20,900	7,500	
Gateway High School	388	756,836	3,799,685	50,415,758	53,64
Michigan Avenue Elementary School	1,735,726	1,152,483	-	17,520	
Osceola County School of the Arts				396	
Reedy Creek Elementary School		16,233	10,548	16,235	
St. Cloud Middle School	23,942,794	8,923,615	-	10,000	-
Subtotal Comprehensive Renovations	\$ 36,793,775	\$ 13,594,548	\$ 3,831,132	\$ 50,467,409	\$ 53,64
Other maintenance & renovation projects					
Carpet Replacements/Flooring	ć	¢ 20.152	ć	ć	ć
Adult Learning Center	\$ -	\$ 36,153	\$ -	\$ -	\$-
Boggy Creek Elementary School	11,125.00	427 500 00	4 67 707 00		
Celebration K-8 School		127,599.00	167,707.00		
Chestnut Elementary School		188,853.00	110,489.00		
Cypress Elementary School		36,132			
Deerwood Elementary School	455,336				
Discovery Intermediate School	54,027				
East Lake Elementary School	42,221				
Flora Ridge Elementary School				200,579	
Harmony Community School		220,152	66,664		
Highlands Elementary				55,879	
Kissimmee Middle School		71,809			
KOA Elementary	139,245	121,443			
Lakeview Elementary School			201,235	106,148	
Liberty High School				119,747	
Mill Creek Elementary		155,704	158,838		
Narcoossee Elementary School		237,993	27,668		
Neptune Elementary School		16,107		197,069	
Parkway Middle School	139,035				
Poincina High School		104,574			
St Cloud Elementary	142	291,195			
Sunrise Elementary School	265,345	43,314			
Westside K-8	1,493			133,968	
Zenith		31,075			
Chiller Replacements/BAS:					
Boggy Creek Elementary School		138,423			
Celebration High School	1,068,923	232,029			
Central Elementary School	19,249	547,169			
Chestnut Elementary School				41,970	
Cypress Elementary School	214,067	391			
Discovery Intermediate School	223,357				
Flora Ridge Elementary School	235,421	290,548			
Horizon Middle School	205,514				
Kissimmee Elementary School	251,506				
Liberty High School	187,192				
Narcoossee Middle School		264,718	6,186		
oTECH		201,710	768	408,040	

_	Type of Expenditure	2019-2020	2020-2021	Fiscal Year 2021-2022	2022-2023	2023-2024
r	Partin Settlement Elementary School	2019-2020	492,135	2021-2022	2022-2023	2025-2024
	Poinciana Academy of Fine Arts	254,165	492,135			
	Poinciana High School	2,644,442	206,953	900		
	St. Cloud High School	2,044,442	355,666	300		
	Sunrise Elementary School		333,000		48,210	
Fencing					48,210	
	Adult Learning Center		6,285			
	Canoe Creek K8		0,285	1,382		
	Central Elementary School	557		7,431	5,953	
	•	5,354		7,431	5,955	
	Cypress Elementary School					
	Deerwood Elementary School	25,314	12 271			
	Discovery Intermediate School	44 772	12,271			
	East Lake Elementary School	41,773		15 022		
	Flora Ridge Elementary School	29,083		15,922		
	Harmony High School	23,152	7 705			
	Highlands Elementary	16,449	7,735			
	Horizon Middle School					
	Kissimmee Elementary School		24,628		46,424	
	Kissimmee Middle School		6,911			
	KOA Elementary			2,269	2,682	
	Lakeview Elementary School	42,148	12,883			
	Liberty High School		16,333	5,996		
	Michigan Avenue Elementary School		2,185			
ſ	Mill Creek Elementary	23,026	8,350	1,966		
1	Narcoossee Middle School				22,683	
1	Neptune Elementary School		10,504	4,103		
(	Osceola High School				79,972	
F	Parkway Middle School		4,785			
F	PATHS	45,404				
F	Pleasant Hill Elementary School	2,251				
F	Poinciana Elementary School	27,326	16,746			
F	Poinciana High School					
F	Reedy Creek Elementary School	4,003	1,947			
F	Ross E. Jeffries Campus	375				
5	St. Cloud Middle School		1,101			
1	Thacker Avenue Elementary				53,892	
٦	Tohopekaliga High School	16,544				
١	Westside K-8	913	4,806			
Z	Zenith				32,927	
HVAC R	epairs/Replacements:					
A	Admin		68	5,398		
(	Celebration K-8 School	4,924				
(	Cypress Elementary School	7,894			1,600,610	
[	Deerwood Elementary School	7,758		77,785		
ŀ	Harmony High School	4,478			82,957	
ŀ	Hickory Tree Elementary School				211,136	
	Horizon Middle School	152,730	1,891,622	867,237	36,020	
ŀ	Kissimmee Middle School	152,541	1,906,674	868,821	35,945	
	Lakeview Elementary School			200,947	175,059	

1				Fiscal Year	Fiscal Year			
- [	Type of Expenditure	2019-2020	2020-2021	2021-2022	2022-2023	2023-2024		
121	Liberty High School	35,347	3,006					
123	Neptune Middle School		11,798	38,998				
124	Osceola High School				3,520			
125	otech		35,865	120,219	1,945			
126	Partin Settlement Elementary School		00,000	144,467	9,930			
	Pleasant Hill Elementary School			47,264	5,550			
127		22.022		47,204				
128	Ross E. Jeffries Campus	23,822	20.074					
129	Ventura Elementary School		38,971					
130	Painting /other projects (lighting, fans, windows, s							
131	ALCO	10,915						
132	Celebration High School	184,120		40,205				
133	Celebration K-8 School	47,509	38,093	64,347				
134	Central Elementary School		24,483	2,018				
135	Chestnut Elementary School			58,448	3,000			
136	Cypress Elementary School	41,882	89,846	27,147				
137	Deerwood Elementary School	47,301	12,471	18,783				
138	Discovery Intermediate School	,	,	365,165	187,306			
130	East Lake Elementary School	40,144	9	505,105	107,500			
		40,144	5		77.050			
140	Flora Ridge Elementary School				77,059			
142	Harmony Community School			72,400				
143 144	Harmony High School Hickory Tree Elementary School			13,168	14,758	1,771		
144	Highlands Elementary			58,000	112,371	1,771		
145	Horizon Middle School	41,517	15,693	43	112,571			
147	Kissimmee Elementary School	72,387		4,758	706			
148	Kissimmee Middle School	,	64,550	6,807	10,009			
149	KOA Elementary	35,446	31,806					
150	Lakeview Elementary School			638	86,436			
151	Liberty High School			30,021				
152	Mill Creek Elementary	43,198	53,907					
153	Narcoossee Elementary School			59,150				
154	Narcoossee Middle School	64,586		52.000	72,575			
157	New Beginnings		0.000	52,000				
158 160	Osceola High School oTECH	19,898	9,000		10,348			
161	Parkway Middle School	44,462			10,548			
163	Pleasant Hill Elementary School	11,102	7,951					
165	Poinciana High School	247,884	1,487,487	26,230	289			
166	Reedy Creek Elementary School							
168	St. Cloud Elementary School	67,113		3,661				
169	St. Cloud High School		162,424	22,650				
170	Sunrise Elementary School	225	61,352					
171	Thacker Avenue Elementary					1,905		
172	Ventura Elementary School	60,702			9,613	7,189		
173	Westside K-8 Parking Lot/ Bus Loop/ Concrete /Drainage/ Field-1	[						
174 175	ALCO		6,470					
175	Celebration High School		7,899					
178	Central Elementary School	8,429	6,707					
180	Countywide	7,929						
181	Deerwood Elementary School	19,712						
182	Harmony Community School	4,790						
183	Hickory Tree Elementary School	4,325						
184	Horizon Middle School	5,540						
185	Lakeview Elementary School	7,180	105,680					

					Fis	scal Year				
	Type of Expenditure	2019-2020		2020-2021	20	21-2022	2	2022-2023	202	23-2024
186	Liberty High School	14,871	L	387,554				182,150		
188	Narcoossee Elementary School	7,035	5	8,575						
189	Narcoossee Middle School	433	3	10,919						
190	Neptune Elementary School			7,357						
191	Osceola High School	15,615	5							
192	oTECH	1,850	)	10,579						
193	Parkway Middle School			7,914						
195	Reedy Creek Elementary School			7,055						
196	Thacker Avenue Elementary							12,021		
198	Ventura Elementary School							3,786		
199	Westside K-8	9,603	3							
200	Renovations/Playgrounds/Other									
201	Central Elementary School			47,425						
202	Deerwood Elementary School			59,000		40,704				
204	Horizon Middle School	8,023	3	7,380		123,520				
205	Lakeview Elementary School					3,970				
206	Mill Creek Elementary							136,105		
207	Poinciana Elementary							136,323		
208	Poinciana High School			72,754						
209	Reedy Creek Elementary School			25,600						
210	St Cloud Elementary			23,373						
212	Thacker Avenue Elementary					70,660				
213	Roofing/Gutters/Covered walkways:									
214	Boggy Creek Elementary School			4,709				1,112		2,257
217	Countywide			21,575						
218	Cypress Elementary School			4,918						
220	Discovery Intermediate School	9,082	2	93,272						
223	Kissimmee Elementary School	3,300	)							
224	Narcoossee Middle School	11,420	)	108,896						
225	Neptune Middle School	131,449	)							
227	Poinciana Elementary School	243,010	)							
228	Ross E. Jeffries Campus					136,870		4,734		
229	Special Programs									23,279
231	St Cloud Elementary	59,597	7							
232	Safety & Security Equipment & software	519,017	7	1,140,922		805,392		1,047,025		6,143
233	Security Modifications and improvements	89,099	)	1,135,416		296,169		9,464		
234	Technology Infrastructure and equipment	1,263,694	1	911,184		690,167		4,410,062		2,130
235	Subtotal Other	\$ 10,619,263	3	\$ 14,517,814	\$	6,243,753	\$	10,240,514	\$	44,674
ļ	TOTAL	\$ 54,448,887	1	\$ 35,891,885	Ś	25,165,465	Ś	75,844,022	\$	98,320

#### SDOC Business Advisory Board Infrastructure Sales Surtax Revenue (1/4 Cent) For the period ending 7/30/2023

			Fiscal Year		
MONTH	2019 - 2020	2020 - 2021	2021 - 2022	2022 - 2023	2023 - 2024
July	\$ 1,653,542	\$ 1,353,919	\$ 2,120,111	\$ 1,612,100	\$ 1,621,327
August	1,229,646	940,105	1,503,529	1,639,932	
September	1,094,544	838,579	1,212,424	1,438,628	
October	1,473,660	1,482,953	1,979,577	2,401,219	
November	1,173,745	954,858	1,311,662	1,539,828	
December	1,179,052	971,622	1,395,830	1,505,547	
January	1,842,450	1,742,835	2,667,069	2,987,051	
February	1,224,039	1,000,240	1,321,925	1,567,638	
March	1,237,741	1,023,877	1,458,896	1,620,889	
April	1,406,608	2,085,479	2,921,910	3,070,782	
May	558,604	1,405,131	1,679,869	1,704,516	
June*	731,997	1,365,888	2,553,311	2,579,397	
TOTAL	\$ 14,805,628	\$ 15,165,486	\$ 22,126,113	\$ 23,667,527	\$ 1,621,327

Budget	
Final Budget: Forecasted Revenue	\$ 22,000,000
Fund Balance	
Fund Balance Actual Fund Balance	\$ 51,017,835

\*Accrual

#### SDOC Business Advisory Board Infrastructure Sales Surtax Expenditures (1/4 Cent) For the period ending 7/30/2023

	Fiscal Year									
Type of Expenditure	2	018-2019		2019-2020		2020-2021		2021-2022	2022-2023	2023-2024
Debt Service	\$	6,551,233	\$	6,561,298	\$	6,568,081	\$	6,576,731	\$ 6,590,001	\$ -
Other:										
Athletic Facilities	\$	889	\$	4,060	\$	-	\$	-	\$ -	\$ -
Buildings - Transportation East								61,606	1,036,592	27,227
Buildings - Transportation West								354	580,566	
Buses		219,747							4,500,000	
Fuel Systems								269,981		
Narcoossee Elementary Bus Loop									7,945	
Neptune Elementary Traffic Solution									976,849	
Neptune Middle Bus Loop									24,838	
Remodeling		859,574		2,463						
Renovations - Canoe Creek				5,464,569		6,922,315		3,575,898	126,055	
SCHS Synthetic Turf Stadium									91,394	
Student Computers		249,600		118,972						
Site improvements		12,324						123,530		
Technology		160,573		7,001						
White Fleet		551,097		879,502		83,748		305,146	506,130	
Subtotal Other:	\$	2,053,804	\$	6,476,567	\$	7,006,063	\$	4,336,515	\$ 7,850,369	\$ 27,227
TOTAL	\$	8,605,037	\$	13,037,865	\$	13,574,144	\$	10,913,246	\$ 14,440,370	\$ 27,227

# **Facilities Workshop**

Business Advisory Board September 27, 2023



## Agenda

- 1. Facilities Program Update
- 2. Map Project Locations
- 3. Administrative Complex Drive-in Freezers
- 4. Celebration High School Classroom Renovations
- 5. Cypress Elementary School HVAC Retrofit
- 6. Gateway High School Comprehensive Renovation
- 7. Island Village Elementary New Construction
- 8. K-8 School "BB" New Construction
- 9. K-8 School "CC" New Construction
- 10. NeoCity Academy Phase 2 New Construction
- 11. Poinciana High School Modify Drop Off Area
- 12. Secured Lobbies
- 13. St. Cloud High School Classroom Building Addition
- 14. St. Cloud High School Synthetic Turf Stadium Field
- 15. Transportation East New Construction

## **Facilities Program Update**

- Projects in Pre-Planning
- Projects in Planning
- Projects in Design
- Projects in Construction
- Current Program

\$0 \$121,352,042 \$408,300,056 <u>\$407,620,618</u> **\$937,272,716** 

## **Projects in Planning**

<u>Project</u>	<b>Budget</b>	Proposed Opening
OCSA Comprehensive Renovation	\$57,424,640	26/27
OCSA Healthy Way and OCSA Bus Route	\$4,000,000	26/27
RCES Comprehensive Renovation	\$59,927,402	27/28

### TOTAL

\$121,352,042

## **Projects In Design**

### **Project**

HS "AAA" New Construction
Kindred K8 School "AA"
K8 "DD" Roan Bridge
Transportation West
HRHS Central Energy Plant Retrofit
NPMS Rear Bus Loop
KMES Kitchen and Serving Line
TKHS Athletic Fields
VNES Chillers Replacement
CNES Chiller Plant Retrofit

\*Misc. Projects

TOTAL

### <u>Budget</u>

\$184,048,359 \$74,664,024 \$73,495,989 \$58,697,562 \$3,214,467 \$2,128,655 \$1,900,000 \$1,638,336 \$1,148,104 \$1,030,000

### **Construction NTP**

05/24/2024 11/27/2023 11/01/2023 12/14/2023 10/10/2023 12/14/2023 10/17/2023 TBD 12/05/2023 10/10/2023

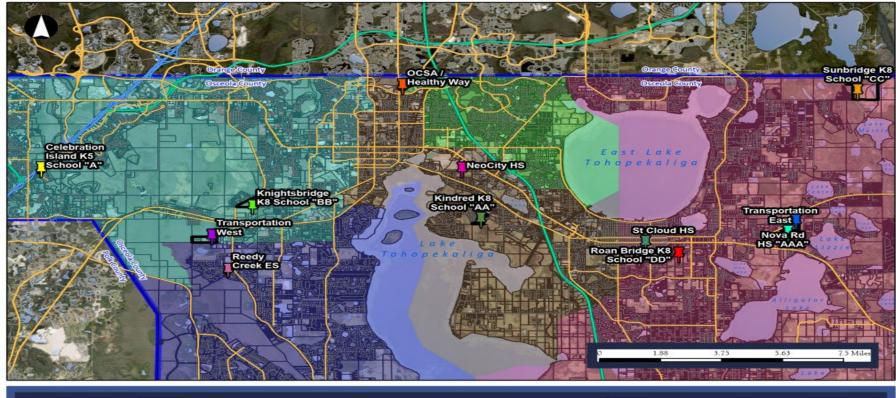
#### \$ 6,334,560

### \$ 408,300,056

## **Projects in Construction**

Project	<u>Budget</u>	Substantial Completion
GWHS Comprehensive Renovation	\$103,444,555	07/01/2024
K8 School "BB" West Kissimmee	\$75,432,006	05/15/2024
K8 School "CC" East Narcoossee	\$67,635,354	06/28/2024
Transportation East	\$44,435,947	10/31/2024
IVES New Construction	\$37,837,137	06/22/2023
NeoCity Academy Phase 2	\$37,348,885	06/20/2024
SCHS Classroom Bldg. Addition	\$14,177,924	05/012024
CYES HVAC Retrofit	\$ 6,893,373	02/23/2024
WK8S Kitchen & Serving Line Renovation	\$3,222,830	08/08/2023
PNHS Modify Drop-Off Area	\$2,924,918	09/27/2023
SCHS Synthetic Turf Stadium Field	\$2,397,304	11/22/2023
NCMS Space Reconfiguration	\$2,322,217	07/28/2023
ADMIN Complex Drive-in Freezers	\$2,109,446	08/25/2023
CAES Kitchen	\$1,900,000	08/01/2024
Secured Lobby (9 Locations)	\$1,499,906	09/05/2023
*Misc. Projects	\$ 4,038,816	
TOTAL	\$ 407,620,618	


### **Map - Project Locations**






### **Administrative Complex**


### **Permanent Drive-in Freezers**





## **Celebration High School**

**Classroom Renovations** 





## **Cypress Elementary School**

**HVAC Retrofit** 



## **Gateway High School**

**Comprehensive Renovation** 






Gateway High School




# **Gateway High School**

**Comprehensive Renovation** 



# **Gateway High School**

**Comprehensive Renovation** 



## **Island Village Elementary School**

### **New Construction**





Island Village E.S. 9.5.23



# K8 – BB (Knightsbridge)

**New Construction** 




# K8 – BB (Knightsbridge)

### **New Construction**



## K8 – CC (Sunbridge)

### **New Construction**






727.520.8181 www.aerophoto.com Sunbridge K8

Image # 96 Date 09.12.23

# K8 – CC (Sunbridge)

### **New Construction**





## **NeoCity Academy Phase 2**

**New Construction** 





727.520.8181 www.aerophoto.com **Neocity Academy Phase 2** 

Image # 10 Date 09.12.23 31

## **NeoCity Academy Phase 2**

### **New Construction**





727.520.8181 www.aerophoto.com **Neocity Academy Phase 2** 

Image # 11 Date 09.12.23

32

## **Poinciana High School**

Modify Drop Off Area



## **Central Avenue Elementary**

**Secured Lobbies** 



## **Hickory Tree Elementary**


**Secured Lobbies** 



## **St. Cloud High School**

**Classroom Building Addition** 





## **St. Cloud High School**

### **Classroom Building Addition**



## **St. Cloud High School**

Synthetic Turf Stadium Field



## **Transportation East**

**New Construction- Groundbreaking** 



Every Child, Every Chance, Every Day!



# Superintendent's Comments and Discussion